

## **PIKE ROAD CITY**

SCHOOL SYSTEM SNAPSHOT: 2020 EDITION\* 500 Avenue of Learning | Pike Road, AL 36064 | (334) 420-5309

Superintendent Board Members Dr. Chuck Ledbetter

Ray Hawthorne, Cayce Davis, Tommy Ratliff, Torre Smith, Jarrod Williams

#### By the Numbers

	Schools <sup>1</sup>	2
V <sub>1</sub>	Students/ADM <sup>2</sup>	1,582
×	Free & Reduced Lunch	16%
	Community Eligibility Program	15%
	Number of Route Buses <sup>3</sup> State-Funded Buses <sup>4</sup>	
	Students Bused	1,487
*	Full-Time Employees  Teachers  Principals/	122 95
	Assistant Principals	5
	Counselors	3
	Librarians	2
	Other Certified Employees	3
	Support Personnel	14

<sup>&</sup>lt;sup>1</sup> Schools with enrollment, including Alternative and Career Technical Education



\$994,565

Cost of One Month's Operation 5

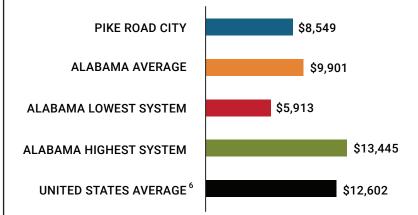


1.54

Number of Months Reserve Balance

# **Compare Your School System**

**Total Per-Pupil Expenditures (PPE)** 



## **Pike Road City**

**Per Pupil Expenditures** 

Federal PPE Rank 136
State PPE Rank 121
Local PPE Rank 34



Per Pupil Expenditures among 137 systems

OVERALL SYSTEM RANK 131

 $<sup>^{\</sup>rm 2}$  Average Daily Membership

 $<sup>^{\</sup>rm 3}$  Data collected in FY16 and used for FY18 funding

 $<sup>^{\</sup>rm 4}$  Percent of school system bus fleet renewal eligible for state funding

 $<sup>^{\</sup>rm 5}$  Calculation excludes Transportation Fleet Renewal and Public School Fund Capital Outlay

<sup>&</sup>lt;sup>6</sup> 2017-2018 NEA Rankings of the States

#### **School System Revenue**

#### How was your school system funded?<sup>1</sup>

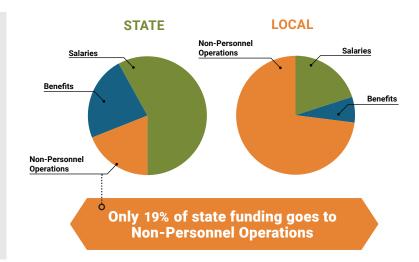


#### **School System Spending**

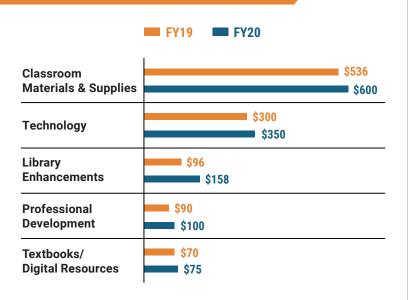
How did your school system spend state & local dollars?<sup>1</sup>

	STATE SPENDING <sup>2,3</sup>	LOCAL SPENDING <sup>2</sup>
Salaries	\$5,564,169	\$711,354
Benefits	\$2,196,218	\$269,537
Non-Personnel Operations	\$1,804,329	\$2,665,050
TOTAL	\$9,564,717	\$3,645,941

Revenues and expenditures may contain nominal variances



#### **Instructional Support**



# Educational Advancement & Technology Fund



<sup>4</sup>These one-time supplemental funds may be used for repairs and deferred maintenance, classroom instructional supplies, insurance for facilities, transportation, technology and school safety measures.

#### **System Debt**

TOTAL DEBT 5 DEBT PER STUDENT \$3,030,966 \$1,916

<sup>5</sup>The debt totals in system audit reports may differ due to audit adjustments



**Sally Smith, J.D.** *Executive Director* 

**Lissa Tucker, J.D.** *Director of Government Relations* 

43 South Jackson Street Montgomery, Alabama 36104

<sup>&</sup>lt;sup>2</sup> Does not include debt service or capital outlay

<sup>&</sup>lt;sup>3</sup> Includes 10-mill match